User Manual

Complaint/Feedback Registration Version : 1.0 Nov 2022

Create login to the application

Go to following website : https://rera.wb.gov.in/



User Application Registration Page

Provide all the required field and click on submit to register into application. An email will sent to your mentioned email id for validation.

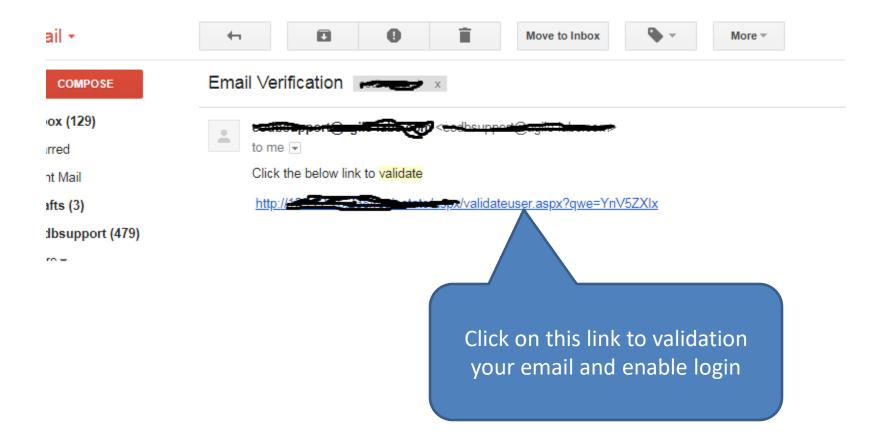
We	st Bengal Real Estate Regulatory Authority (WBRERA)
Login User ID	Registration
User Name:	Full Name:
User name	Full name
Email:	Mobile
Email address	Mobile number Select Complaint for Register to
Registration For:	Iodge complaint or give feedback
Select	PKAN WALL
Select Realestate Project Realestate Agent Complaint Already a user click here to sign In	

After submit on Registration page



Already a user click here to sign In

Open your email to check the Validation Link

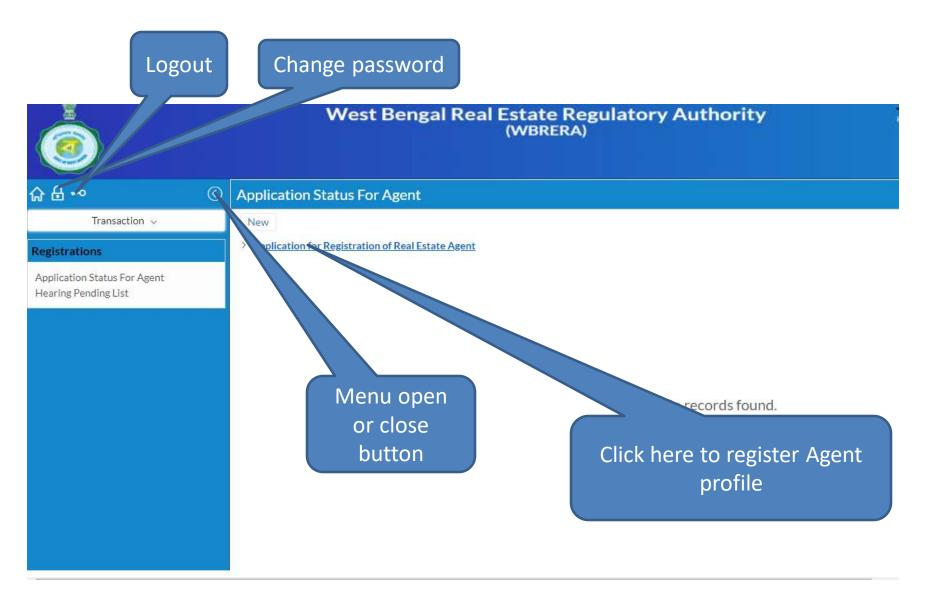


Login to application

Provide your User Name (in registration page) and password to login



Dashboard/Home Screen



Left Panel Menus

- Complaint to Authority
 - To lodge complaint against Realestate Project / Promoter / Agent
- Claim for Compensation
 - To lodge claim for compensation against Realestate Project / Promoter / Agent
- List of Complaints
 - Applicant can view all the complaints and status updated by department
- List of Claim for Compensation
 - Applicant can view all the claim and status updated by department
- Feedback
 - Applicant can submit feedback against Realestate Project / Promoter / Agent
- List Feedbacks
 - List all the submitted feedbacks

Complaint Registration Page

To lodge a complaint open the left menu and click on "Complaint to Authority" link

Construction Advantage (1996) (Sec. of March
Appl most
C. Despenses print 2018 to 1
Turneria. Asserting
a manage a
and the second se
Jame' Harden Areanof Bardeni
later Markager Market Mark
and the second s
Address of the Address of the Address
Construction and the
And
De atte for constr. Minete a secold side
Landaux discounter
- Company Netwo
Characteristics have been and the set of the
I is not the few and the few properties and in the internal states."
5.0000-000.00000
Provide Field and all controls could be the community with the provide Dimensional provide Controls and Provide C
8
7 Superior Incode and the file and AD
The second
Baselini Baseline
COMPANY, COM
Notes Statis
Note that the first operation of a part of a local in the state of a local and a free to prove a survival state

Provide your details here. Applicant need to fill his/her details

✓ 1. Complainant Details						
Name*	Father Name*		Street Address 1	*	_	Street Address 2
District*		Block / Municipality*		Police Station*		Pincode*
Select	•	Select	T	Select	•	
Address for service of all notices						
		1				

Fill up the details against whom the complaint going to register. Applicant can complaint against any project by selecting from Project Dropdown. It will fill other fields automatically. If the project is not available against then select "Other" and fillup all the fields

 2. Respondent Details 		
Select Project* Select	Project Name	Name of the respondent*
Office address of the respondent*	Address for service of all notices	
3. Jurisdiction of the Authority		

Complaint details need to fill here

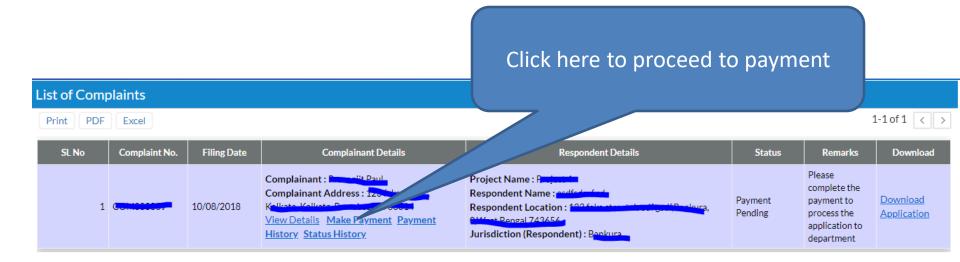
Complaints Details
4. The complainant declares that the subject matter of the claim falls within the jurisdiction of the Authority. Facts of the case* (3)
5. In view of the facts mentioned above, the complainant prays for the following relief(s)* ①
6. Interim order, if prayed for
Pending final decision on the complaint the complainant seeks issue of the following interim order
0
7. Complainant not pending with any other court, etc 🗇

Complaint registration fee is Rs.1000/- and need to pay online only. Applicant can upload PDF documents with valid title that helps for investigation

8. Fees in terms of sub-rule (1) of rule 36			
Amount (Rs.) Payment Option 1,000.00 Online Payment	15 V		
✓ 9. List of Enclosures			
^			
File Description*	extension pdf	Upload File*	
Add			
S.No	File Description	Extension	Upload File*
4			► F

Listing of Complaints

After submitting the application form it will list the application, and to complete the process and submit to department you need to complete the payment. Click on Payment to proceed to payment



Payment Screen

Payment can be done using Credit Card/Debit Card/Internet Banking. After clicking on paynow button it will redirect to BillDesk payment gateway



Claim for Compensation

To claim for compensation open the left menu and click on "Claim for Compensation" link

a Castle Concernant I start the old 2711	
NH CONTRACTOR OF	
the second se	
The following the set of the local	
Number of State of St	
the section of the	
Service service	
Address and a second second	Restance F Restanting
Terr Berner	a transmission a transmission and the second s
With a factor double doubles	
To be a second se	
Insurance Same	
Frank San	Charles and Charle
Read of Property	
24 C	
Support and the support of the suppo	
1. I Report from	
Starbart Starbart	All the set of the set
Permits in and distant	and a state of the
I and the same of the Assessments	
A Relation -	
- 1 Tail of Brown	
	free-station and the
	freenantic bage
The same share the manual damages are seen."	
Maximum description management of strangets to prove 1	Second to be a second
The same share the manual damages are seen."	
Maximum description management of strangets to prove 1	
Maximum description management of strangets to prove 1	
Man a conservation of the segment of	
Man a conservation of the segment of	
Man a conservation of the segment of	
Man a conservation of the segment of	
Man a conservation of the segment of	
Man a conservation of the segment of	
Man a conservation of the segment of	

Provide your details here. Applicant need to fill his/her details

\sim Claim for Compensation under section 31 of the Act				
Application No. Date of Filing Auto 10/08/2018 13:3	3:08			
 J. Applicant Details 				
Name* District* Select V Address for service of all notices	Father Name* Block / Municipality* Select	Street Address 1*	Street Address 2	

Provide property details here.

✓ Details of allottees apartment, plot or building					
Property Type Select	Builtup Area (sqft)	Cartpet Area (sqft)			
Details of Property					

Fill up the details against whom the claim going to register. Applicant can complaint against any project by selecting from Project Dropdown. It will fill other fields automatically. If the project is not available against then select "Other" and fillup all the fields

 2. Respondent Details 		
Select Project*	Name of the respondent	Office address of the respondent
Address for service of all notices 3. Jurisdiction of the Authority	Project Registration No	Address of Project

Provide promoter/agent details compensation details

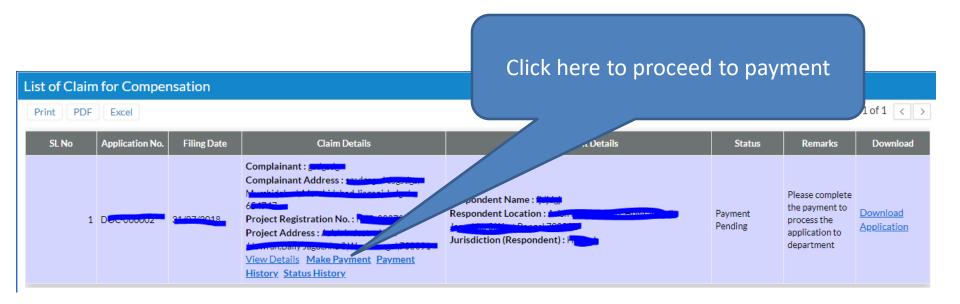
 4. Facts of the case 	
Give a concise statement of facts and grounds of claim agains the promoter* ⑦	Compensation(s) Sought
In view of the facts mentioned above, the applicant prays for the following compensation(s)	
*	
5. Claim not pending with any other court, etc ⑦	

Application will process after payment through online. Applicant can upload documents related to this dispute with appropriate title

✓ 6. Fees in terms of sub-rule ((1) of rule 37			
Amount (Rs.)	Payment Options Online Payment			
✓ 7. List of Enclosures				
^				
File Description*		pdf		Upload File*
Add				
S.No	File Description*		Extension	Upload File*

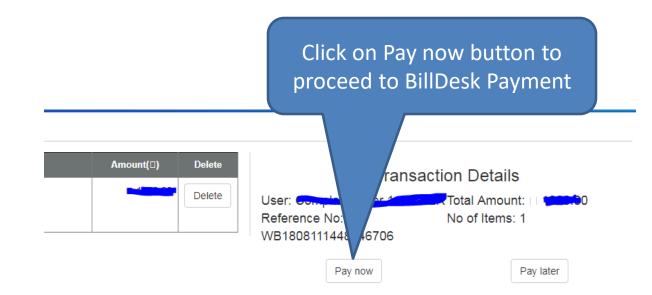
Listing of Claim

After submitting the application form it will list the application, and to complete the process and submit to department you need to complete the payment. Click on Payment to proceed to payment



Payment Screen

Payment can be done using Credit Card/Debit Card/Internet Banking. After clicking on paynow button it will redirect to BillDesk payment gateway



Feedback

Applicant can provide feedback for Realestate Project / Agent (Feedback For).

\odot	« Feedback
ଜ 습	Save
0	✓ Basic Info
	Feedback No. Date Auto 11/08/2018 14:52:33
TRANSACTION	Feedback For* Agent Select Select <li< th=""></li<>
ANSAG	Subject* Comments*
TR	Select •

Save